# Trent & Mersey Canal

REDHILL MARINA ON THE RIVER SOAR T: 01509 672770 & 07760 627421 email: enquiries@redhill-marine.co.uk

Erewash Canal to Ilkeston & Langley Mill

The Anchor PH

The Rose & Crown PH

River Trent to

TRENT LOCK

Redhill Marina

Kegworth Marine

Redhill Flood Lock No. 59

Kegworth Shallow Lock No. 57

Kegworth Deep Lock No. 56

Zouch Lock No. 55

Loughborough Wharf

River Trent to Nottingham

Bishop Meadow Lock No. 54

MOUNTSORREL

L R Harris & Son, Boatyard

BIRSTALL

The White Horse PH

LEICESTER

Bush Lock No. 33

YELVERTOF1

Weltonfields Narrowboats

Grand Union Canal North

to Braunston, Coventry,

Oxford & Birmingham

CRICK

Yelvertoft Marina Crack's Hill

Crick Tunnel (1528 yds / 1397 m)

Watford Locks Nos. 1-7

NORTON JUNCTION

The New Inn PH

 $\mathcal{I}$  (includes staircase of 4 locks)

BLABY

Pillings Marina

THE ROSE & CROWN T: 01509 842240. E: roseandcrownzouch@gmail.com



LR HARRIS & SON, BOATYARD T: 0116 269 2135. E: info@lrharris.co.uk



THE WHITE HORSE PH, WHITE HORSE LANE, BIRSTALL, LE4 4EF T: 0116 267 1038 info@thewhitehorsebirstall.co.uk




NORTH KILWORTH WHARF LTD., NORTH KILWORTH, LEICS. LE17 8JB T: 01858 881723 northkilworthwharf@tiscali.co.uk

# THE LEICESTER LINE

CANAL TIMES: • Points shown are approximately 2 hours apart. + Add 1/4 hour Subtract 1/4 hour

WINDING HOLES: A Thus denoted are 70' unless otherwise shown.

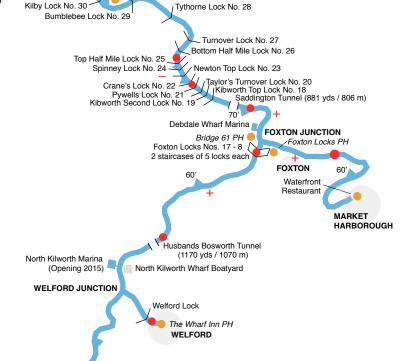
Penotes that the entry is on Facebook



LEICESTERSHIRE, LE128FE Tel: 01509 414627 F



SILEBY MILL BOATYARD, MILL LANE, SILEBY, LEICS, LE12 7UX T: 01509 813583 silebymill@tiscali.co.uk www.silebymill.co.uk



River Wreake

The Hope & Anchor PH

Thurmaston Lock No. 46

MGM Boatbuilders

Leicester Marina Birstall Lock No. 45

Belgrave Lock No. 44 Lime Kiln Lock No. 43 North Lock No. 42

reeman's Meadow Lock No. 41 Saint Mary's Mill Lock No. 40


Double Rail Lock No. 31

The Navigation Inn

Aylestone Mill Lock No. 39

Whetstone Lane Lock No. 35

Dunn's Lock No. 34



WATFORD STAIRCASE FLIGHT



Grand Union Canal South to

Milton Keynes & London



BRIDGE 61 PH., FOXTON JUNCTION BOTTOM LOCK T: 0116 279 2285 foxtonboats@btinternet.com

Copyright: Inland Waterways Association Leicestershire Branch

Leicester (South): Aylestone (B106 / Kings Lock) has good amenities and pubs. Frequent buses to Leicester. Tea-Room on the lock-side. Black Horse PH., Narrow Lane, off Sanvey Lane. Food. Open all day. Dogs welcome. T: 0116 283 7225. The Union Inn, Middleton St. Dog friendly. Bar snacks only. T: 07970 553424. B106. Aldi supermarket, off-side, near Bridge 107.

Gee's Lock: Rural moorings between the lock and Bridge 100.

Blaby: Easy walk to town centre South from Bridge 99, and buses to city centre.

Crow Mills: Moorings for access to South Wigston, via Canal Street (Bridge 92) Good range of shops

Double Rail Lock: Moorings above lock.

Kilby Bridge: Moorings opposite CRT yard, around Kilby Lock and between Bridges 86 - 87. Water, Elsan and shower block. Refuse. Last services if heading North towards Leicester! No shops.

The Navigation PH: Adjacent to bridge 87. Dog friendly. Open every day 11.30 - 23.30. Food served Mon - Fri 12.00-14.00 & 18.00-21.00; Sat: 12.00-21.00, Sun: 12.00-1800. E: <a href="https://thenavigationatkilbybridge.co.uk">thenavigationatkilbybridge.co.uk</a>

Wistow: Lovely rural moorings South of High Bridge 79. Wistow Rural Centre (garden centre, crafts cafe). Old church. Maze in summer months. www.wistow.com/wistow-rural-centre

Debdale Wharf: T: 0116 279 3034. Marina with all services and all boatyard facilities.

Foxton: 2 staircases of 5 locks each. Book-in with the lock-keeper. Visitor moorings North of Bridge 62, on the Market Harborough Arm, above the locks and South of Bridge 60. Water points above and below the locks. CRT sanitation block with toilets and Elsan adjacent to the car park at the bottom of the flight. The Foxton Canal Museum adjacent to the centre pound. T: 0116 279 2657. Site of the Foxton Inclined Plane. Lock-keepers office and cafe / gift shop by top-lock.

Bridge 61 PH Open all day, every day. Food. Dog friendly. T: 0116 279 2285. Foxton Locks Inn. Food. Dog friendly. T: 0116 279 1515. Both at Foxton Junction at the bottom of the flight.

Foxton Boat Services and Shop: Groceries, gifts, shower & laundrette, calor etc. Trip Boat & Day Boat hire. T: 0116 279 2285 foxtonboats@btinternet.com

Market Harborough Arm: Access to Foxton village at Bridge 3. The Black Horse PH is up the road. Food served lunchtime & evenings.T: 01858 545250.

Market Harborough: Visitor moorings and water point just before the basin. Hire boat base in the basin, with water, showers, toilets, Elsan. The Waterfront Restaurant overlooks the basin. T: 01858 434702. [ ]
The town centre is about 10 minutes walk from the canal basin. Turn right down Leicester Road (bus service route). A very pleasant Georgian market town with a very good range of shops, supermarkets and amenities. Well worth a visit. Good transport links - St. Pancras 1 hour.

Husband's Bosworth: East of the canal. Access from B46. Mooring is possible, but not easy. Small supermarket,

North Kilworth Wharf Ltd: Just South of Bridge 45. Small family run boatyard with water, diesel, gas, coal, pump-out, Elsan, toilets, chandlery and small licensed shop. Boat repairs & painting. Day boat hire. T: 01858 881723. M: 07977 909806. E: northkilworthwharf@tiscali.co.uk. About 1 mile to North Kilworth village.

North Kilworth Marina: T: 01858 450550. <a href="https://www.northkilworthmarina.co.uk">www.northkilworthmarina.co.uk</a> About 1 mile to village.

Welford Arm: Winding hole on bend above lock, or in the Welford Wharf terminus basin. The Wharf Inn PH by the wharf. Food. Dog friendly. T: 01858 575075. Village shop 1/2 mile. Water point, Elsan. Home-made teas & light lunches, crafts & gifts at 'Totty Teas' at the wharf. T: 01858 575147. E: tottyteas@gmail.com

Welford Junction: Good visitor moorings on the mainline just South of the junction.

Yelvertoft: Water point and refuse just North of Bridge 19. A 10 minute walk West down to the village, to find a small P.O / store, and Squisito Butchers and Provisions. T: 01788 824123. The Knightley Arms PH, on High Street. Food. Dog friendly. T: 01788 823555. Yelvertoft Marina: 01788 822292.

Crick: Visitors moorings opposite the marina to the North of Bridge 12, and between Bridge 12 and Bridge 11. The village is 10 minutes away West on foot, with a P.O./ store, a Co-op and pubs. Water, Elsan and refuse adjacent to *The Moorings* restaurant by Bridge 12. T: 01788 822517. Crick Marina T: 01788 824034. Diesel, pump-outs, gas and solid fuel. Pleasant walk via the footbridge 14 to the North of the marina up to Crack's Hill.

**Watford Locks:** 7 lock flight, including a 4-lock staircase. It takes around 45 minutes to pass through the flight. As at Foxton, book in with the lock-keeper. Water points above and below the flight. Elsan, refuse, and W.C by top lock. Winding holes above and below the flight.

Weltonfield Narrowboats Ltd.: by Bridge 2. All boatyard services. T: 01327 842282.

Norton Junction: Good visitor moorings just North of the junction and on the Grand Union main line between the junction and the top lock of the Buckby flight. Water point adjacent to Bridge 1. The New Inn PH, lock-side on the main-line. Food. Assistance Dogs only. Tel: 01327 844747.

### **GAZETTEER**

Trent Junction: (on the Erewash Canal). 2 pubs, tea room. Elsan, water point above lock.

Redhill Marina: Upstream of Flood Lock. T: 01509 672770. M: 07760 627421.

E: enquiries@redhill-marina.co.uk F Boat moorings, sales, services, blacking, chandlery. Redhill cafe open

**Kegworth:** Kegworth Marine, downstream of Flood Lock. T: 01509 672300. *The Anchor PH* near Kegworth Shallow Lock No. 57. Pub mooring. Dog & child friendly. Food lunchtime & evenings.T: 01509 672846. East Mids Boat Services (01509 672385). Good moorings above Kegworth Deep Lock

Zouch: Moorings (flood protected) above lock. *The Rose and Crown PH*. Dog & child friendly. Food: 9.00am - 3.00pm; 5.00pm - 8.30pm (Sat: 9.00pm); Sun: 9.00am - 5.00pm. Customer moorings. Water & electricity on request. T: 01509 842240. E: roseandcrownzouch@gmail.com

**Normanton-on-Soar:** Pretty village. Soar Boating Club (Saturday night visitors welcome). Restricted off-side moorings at *The Plough PH*. Food lunchtime & evening. T: 01509 842228.

Loughborough: Large town with all the usual shops. Street market Thursday & Saturday. All services, including shower, and moorings in Loughborough Basin. Taylor's Bell Foundry, the world's largest Bell Foundry. T: 01509 212241. Great Central Railway - steam trains, nostalgia etc. T: 01509 632323.

Pillings Lock Marina: All boatyard services, diesel, restaurant & bar. Defibrillator. T: 01509 620990 & 414627. 🛐 Pillings Flood Lock: Rural moorings.

Barrow Upon Soar: Moorings above lock. Amenities in the village. Soar Bridge Inn, Bridge Street: Food. Child friendly. Dog-friendly in bar. T. 01509 412686. The Navigation PH, off-side South of Bridge 28. Dog friendly. Food served. T: 01509 413611. CRT water, Elsan, refuse disposal, showers, South of Bridge 28 (Barrow Mill Basin)

Mountsorrel: Chargeable off-line visitor mooring 1/4 mile below the lock. Look out for 'Mountsorrel Staithe' sign. Visitor moorings above the lock. Good selection of shops in village. Stonehurst Family Farm: farm-shop & cafe, motor museum. T: 01509 413216. There is also a Michelin-starred restaurant. *The Waterside Inn*, lock-side. Food (except Sunday evenings). Dogs in the 'bar room'. T: 0116 230 2758. In the village, *The Swan PH*, Loughborough Road. Food. Dog friendly. T: 0116 230 2340. Defibrillator lock-side.

Sileby: Moorings above and below the lock. Sileby Mill Boatyard. (T: 01509 813583). All facilities including diesel, gas, pump out, Elsan (free with purchase from shop), chandlery/shop with ices, repairs, painting, blacking. Slipway for hire. Moor up to fuelling barge below lock for services. Day boat hire

LR Harris & Son - Old Junction Boatyard: By junction at River Wreake, (unnavigable). Chandlery, moorings, Elsan fluids, Calor Gas, Outboard sales, spares, service & repairs, slipways. DIY option available. Brokerage. Defibrillator. T: 0116 269 2135. E: info@Irharris.co.uk W: www.Irharris.co.uk

The Hope and Anchor: Canal-side, just North of Bridge 19. Food. No dogs. T: 0116 260 1963. Moorings and

Thurmaston: Visitor moorings above and below the lock. Good range of shops in the village.

MGM Boats Ltd: 'Elsan', toilets, laundrette, rubbish disposal, water point, but no pump-out. T: 0116 264 0009. www.mgmboats.co.uk

Leicester Marina: Just South of Thurmaston Lock. All services, including gas, coal and laundrette, and visitor moorings. T: 0116 260 6166. <a href="https://www.leicestermarina.co.uk">www.leicestermarina.co.uk</a>. <a href="https://www.leicestermarina.co.uk">FDown a cut off main line - look out for the signs.</a>

Birstall: An excellent spot to tie up, above and below the lock, with a good selection of shops and take-aways a short walk away. The White Horse, virtually waterside adjacent to Birstall Lock. Award-winning PH & restaurant. PH open all day. (Check for restaurant times). Dog friendly in bar. Real ales & guest beers. Large beer garden & a good selection of pub food. E: <a href="mailto:info@thewhitehorsebirstall.co.uk">info@thewhitehorsebirstall.co.uk</a> T: 0116 267 1038.

The National Space Centre T: 0116 261 0261 www.spacecentre.co.uk and the Abbey Pumping Station T: 0116 299 5111 <a href="www.abbeypumpingstation.org">www.abbeypumpingstation.org</a> located close to, and can be seen from, Belgrave Lock. No access for boaters from the lock currently, but new visitor moorings South of Belgrave Lock planned for 2019. Check websites for public transport options.

**Lime Kiln Lock:** Moorings above the lock for shops and access to Abbey Park. Close to Lime Kiln Lock is the start of The Golden Mile with a large selection of Indian gold and sari shops, and Indian restaurants.

Leicester (Central): New secure moorings at Friars Mill, off-side just North of Bridge 3 (West Bridge), with water points. Secure moorings also at Castle Gardens, which has refuse disposal facilities & defibrillator. Nearby are the extensive Jewry Wall Roman remains, the Richard III exhibition and his tomb in the Cathedral, the Newarke Houses Museum and the old Guildhall. Leicester's large covered market is open 6 days a week. The Highcross retail centre is within about 200 metres of the moorings. See <a href="www.visitleicester.info">www.visitleicester.info</a> & <a href="www.visitleicester.info">www.visitleicester.info</a> &

There are good moorings also along the towpath on the "Mile Straight", with a useful collection of small shops by Bridge 1 (Mill Lane Bridge).

# INFORMATION

## **NAVIGATION NOTES:**

Water levels on the River Soar can fluctuate rapidly during rainy periods, occasionally making it unsafe to move your boat. Please pay heed to the water-level indicator boards to be found at several locks, and observe the indicator lights at Redhill Flood Lock, Bishop Meadow Lock and Barrow-upon-Soar Lock, up-stream of Pillings Weir and up-stream of Normanton Church. If you are in any doubt, contact CRT.

Saddington Tunnel - Wide Beam Passage: Must be booked 48 hours ahead with CRT. (see below).

Bishop's Meadow Lock: Take care with a full-length boat as the lock is slightly short.

A CRT key may be required for some of the locks between Kilby Bridge and Leicester.

Winding Holes are shown thus. Unless stated otherwise, they are 70'. Winding is also possible at junctions.

MAXIMUM BEAM: Trent Lock to Foxton: 14ft; to Market Harborough: 12ft; Foxton to Norton Junction: 7ft

## There are currently no Elsan or pump-out facilities in the section between Kilby Bridge to the South of the city, and

Leicester Marina to the North. so make sure you are pumped out before navigating through Leicester

CRT: T: 0303 040 4040 (M - F, 8.00 - 18.00). For out of hours emergencies, telephone 0800 479 9947.

E: customerservices@canalrivertrust.org Police: Use the National Non Emergency number: 101

IWA: leicestershire@waterways.org.uk

CRT REGION: The whole of the Leicester Line is now in the East Midlands Region of CRT.

Every care has been taken in the preparation of this quide but the IWA cannot accept responsibility for errors or omissions, or for changes in details given. In particular, pub details can change at short notice; we advise that you check in advance.



The Canal & River Trust are pleased to be working closely with the Leicestershire Branch of the Inland Waterways Association, and to be the principal sponsor of Issue 15 of their Guide to the Leicester Line.

THIS GUIDE IS ALSO SPONSORED BY:

Redhill Marina; The Rose & Crown, Zouch; Sileby Mill Boatyard; L R Harris & Son Boatyard; The White Horse PH, Birstall; Pillings Lock Marina; Foxton Boat Services;

North Kilworth Wharf Ltd.

# WELCOME TO THE LEICESTER LINE

Published by the Leicestershire Branch of the Inland Waterways Association, this is a basic guide to the main features to be found on the River Soar from its junction with the River Trent at Soar Mouth to Kings Lock, and on the Grand Union Canal, Leicester Section, from Kings Lock to Norton Junction, including the Market Harborough Arm and the Welford Arm.



THE FOXTON STAIRCASE FLIGHT



Issue No.15 2019



**JOIN IWA TODAY**